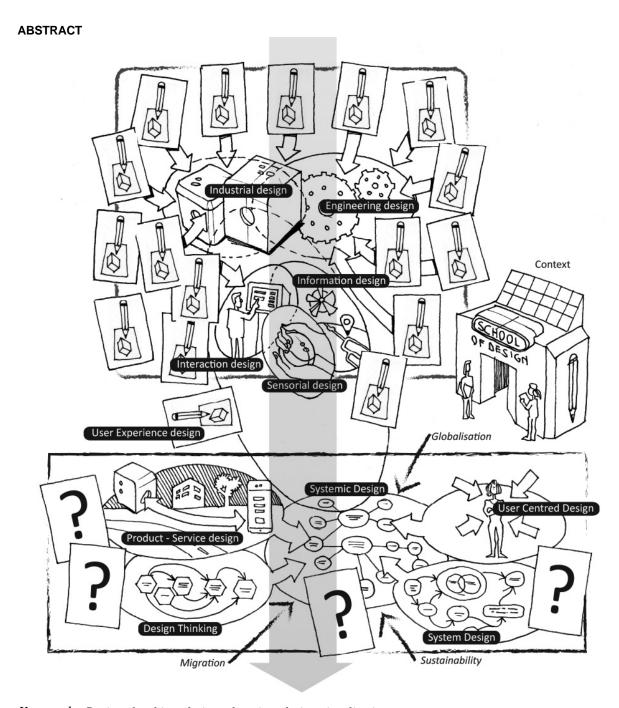
# TOWARDS AN EXTENDED DESIGN SKETCH & VISUALISATION TAXONOMY IN INDUSTRIAL DESIGN EDUCATION

# Jan CORREMANS<sup>1</sup> and Maaike MULDER-NIJKAMP<sup>2</sup>

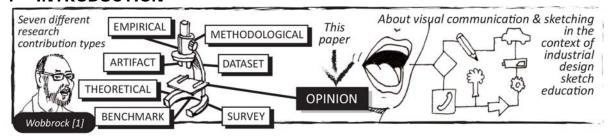
<sup>1</sup>University of Antwerp, Belgium, Faculty of Design Sciences, Product Development <sup>2</sup>University of Twente, The Netherlands



Keywords: Design sketching, design education, design visualisation

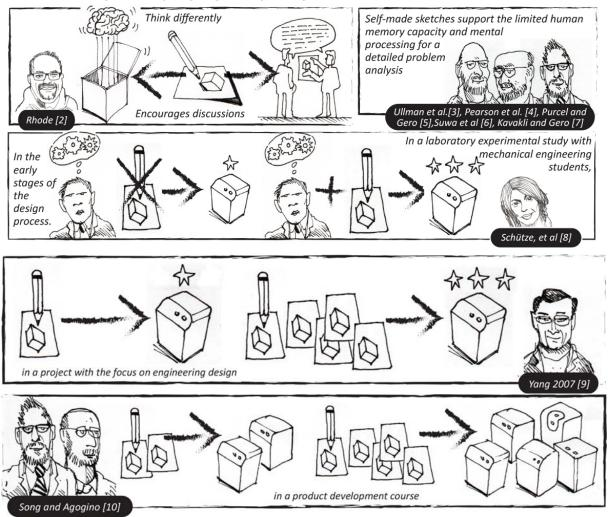
E&PDE2019/1111 1

#### 1 INTRODUCTION

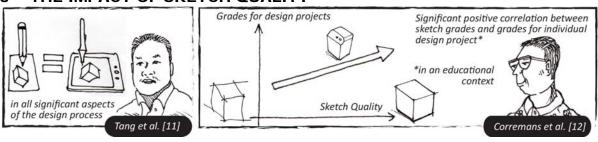



The visualisation and communication of problems and possible solutions are extremely important in the context of engineering and industrial design. The objective of this paper is to ask the question if industrial design and engineering educational curricula should extend their design sketch and visualisation taxonomy, based on emerging evolutions in the field of design.

# 2 THE IMPORTANCE OF SKETCHING



## 3 THE IMPACT OF SKETCH QUALITY





#### 4 SKETCH TAXONOMY

It is not only the act of sketching or the quality of the sketches that has the impact, but also what the designer sketches is important. Hoftijzer et al [14] researched the communication factors of sketches and provided implementation guidelines for specific types of sketches. Lengler and Eppler [15] composed a Periodic Table of Visualization Methods for Management compiling 100 existing visualization methods with a proposition on how to use them. A 'Taxonomy on Drawing for Design' was proposed by Schenk [16], and similar to Schenk, Pei et al [17] compiled and categorised a

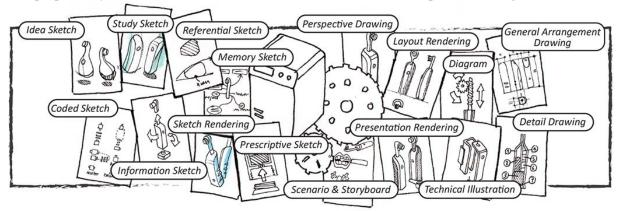


Figure 1. Illustration of the 16 ID-cards of the sketches and drawing categories

taxonomy of all Visual Design Representations employed by industrial designers and engineering designers during a New Product Development design process. Based on this study, Evans, Pei and Campbell [18], in collaboration with the University of Loughborough, produced the ID-cards; a clear and visual synopsis of the compiled taxonomy where they distinguish four categories: sketches, drawings, models and prototypes. Figure 1 illustrates the different sketching and drawing types of ID-cards categories sketches and drawings, Figure 2 shows a few of the original ID-cards.


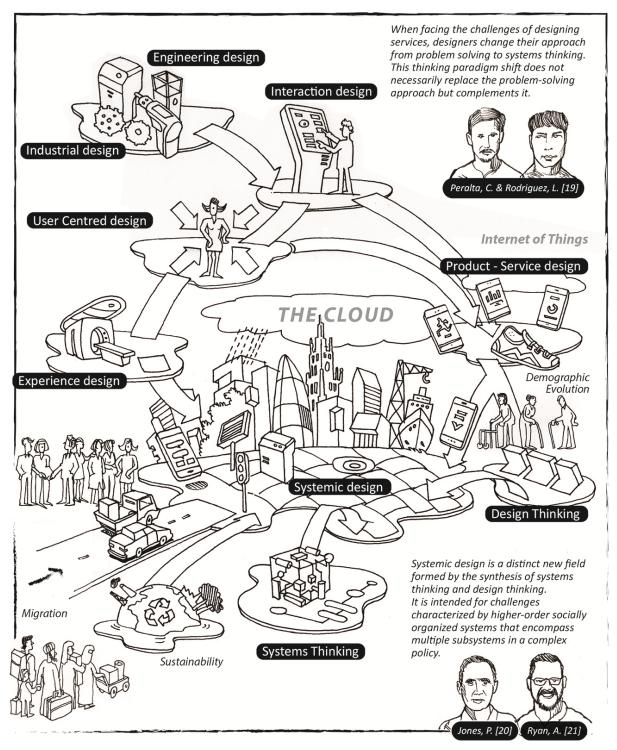


Figure 2. Three original ID-cards of the sketches and drawing categories by Evans, Pei and Campbell

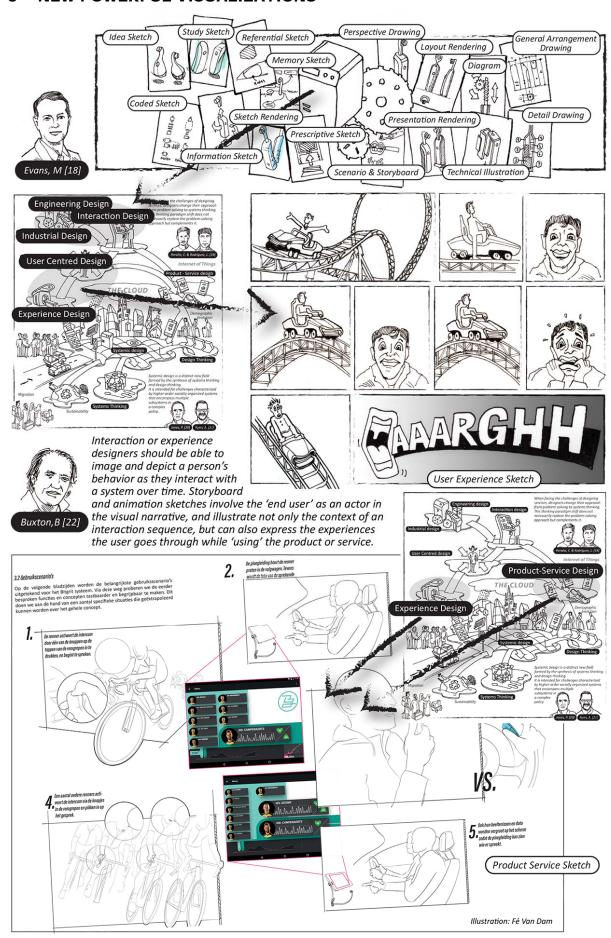
E&PDE2019/1111 3

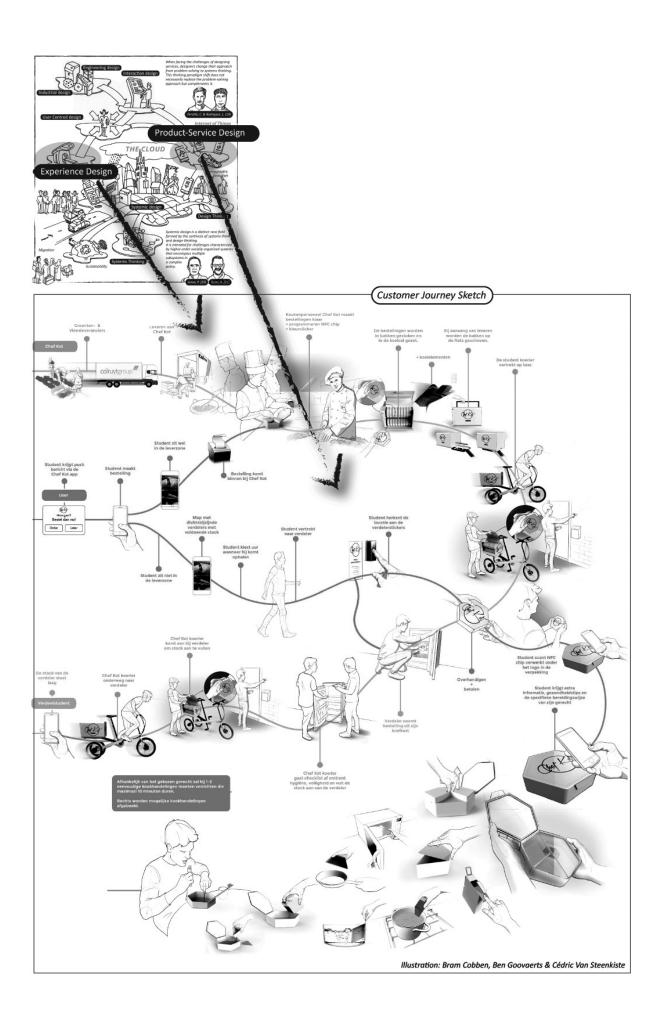
#### 5 EVOLUTIONS IN INDUSTRIAL DESIGN




New levels of complexity and abstraction in the field of industrial design require new powerful visualizations to analyse, discover, express and depict progressions, emotions, experiences, stories, scenarios and other intangible aspects involved in the system. A new vocabulary of sketching and visualisations should facilitate mutual communication between designers, engineers, users, specialists and all other stakeholders during this design processes. The taxonomy of Evans et al. thoroughly covers all sketches and drawings applied in object oriented industrial design projects, but the scope of industrial design constantly broadens, so the designer needs to extend his/hers sketch vocabulary with sketch types adopted from related fields.

# **6 NEW POWERFUL VISUALIZATIONS**

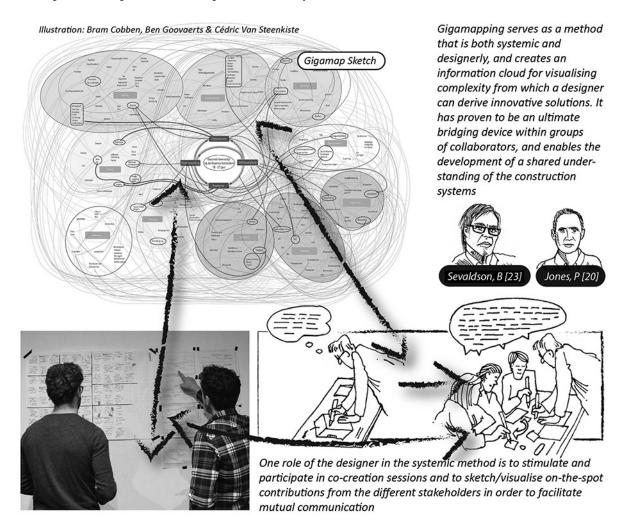


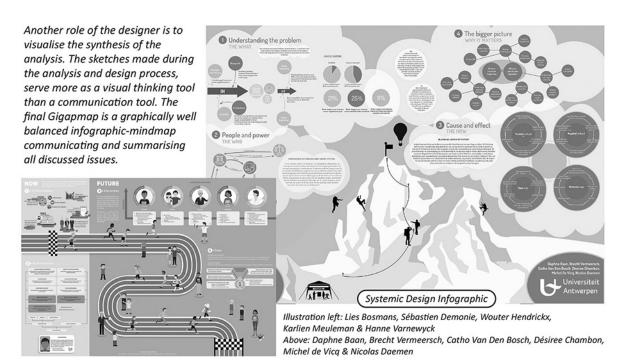


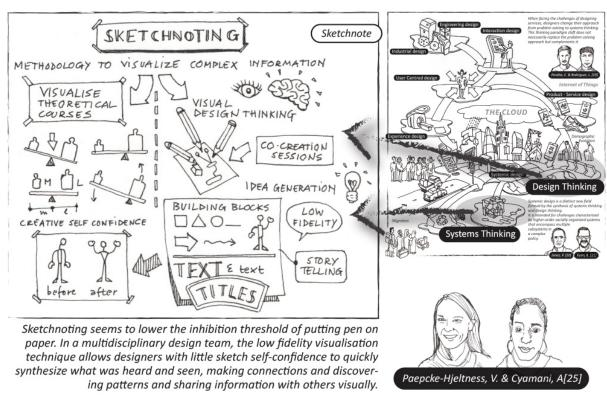


## **Systemic Design**


Systemic Design, a recent discipline in the field of design, is located as a human-centred systems-oriented design practice with a strong inter- and trans-disciplinary approach [23]. It integrates systems thinking and human-centred design with the intention of helping designers cope with complex design projects. The recent challenges to design coming from the increased complexity caused by globalisation, migration, sustainability render traditional design methods insufficient. According to Pauli [24] future progress should embed respect for the environment and natural techniques that will allow production processes to be part of the ecosystem.







## Evolution of the Design Team and a new role for the designer

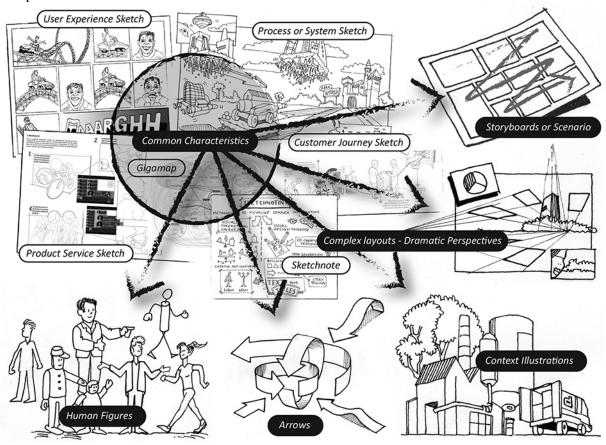


One of the roles of the designer in these multi-disciplinary teams is to **facilitate co-creation**, stimulate mutual communication between the different members of the stakeholderteams and to visualise preliminary results and outcomes.


## 7 TOWARDS AN EXTENDED SKETCH AND DRAWING TAXONOMY

User experience sketches, process sketches, product service design sketches, customer journey illustrations are recently added to the spectrum of the designers' sketch vocabulary. What these new sketches and visualisations have in common is the fact that they are mostly non-object related.

Sketches made in the early stages of a New Product Development phase of complex systems designs depict more the mutual relations between the different stakeholders, the evolution of the project in time, the context of the problem, the different system design possibilities, than any possible hardware components involved.



## 8 CONCLUSION



More complete sketch/design students

If the goal of design educational programmes is to prepare students to become skilled creative people in a fast evolving industrial design and engineering landscape, students' sketch competences should extend beyond merely object related sketches and drawings. For design schools this insight could mean a major revision of the sketch and drawing courses.

#### **REFERENCES**

- [1] Wobbrock J. *Seven Research Contributions in HCI*. The Information School | DUB Group University of Washington. Available: https://faculty.washington.edu/wobbrock/pubs/Wobbrock-2012.pdf [Accessed on 10 10 2018], (2012).
- [2] Rohde M. *Sketching, the Visual Power Tool*, Available: http://alistapart.com/article/sketching-the-visual-thinking-power-tool [Accessed on 04 10 2015], Published in creativity, 2011.
- [3] Ullman D.G., Wood S. and Craig D. The importance of drawing in the mechanical design process. *Comput Graph*, 1990, 14:263–274.
- [4] Pearson D., Logie R.H. and Green C. Mental manipulation, visual working memory and executive processes. *Psychologische Beitrage*, Vol 38(3-4), 1996, 324-342.
- [5] Purcell A.T. and Gero J. Drawing and the design process. *Design Studies*, 1998, 19:389–430.
- [6] Suwa M., Gero J.S. and Purcell T. The roles of sketches in early conceptual design processes. In: *Proceedings of the Twentieth Annual Meeting of the Cognitive Science Society. Erlbaum, Hillsdale*, 1998, pp 1043–1048.
- [7] Kavakli M. and Gero J.S. Sketching as a mental imagery processing. *Design Studies*, 2001, 22:347–364.
- [8] Schutze M., Sachse P. and Römer A. Support value of sketching in the design process. *Research in Engineering Design*, 2003, 14, 89–97.
- [9] Yang M.C. and Cham J.G. An analysis of sketching skill and its role in early stage engineering design. *Journal of Mechanical Design*, 2007, 129(5), pp. 476–482. doi: 10.1115/1.2712214.
- [10] Song S. and Agogino A.M. Insights on designers' sketching activities in product design teams. *Proceedings of ASME 2004 International Design Engineering Technical Conferences and Computers and Information in Engineering Conference*, Volume 3a: 16th International Conference on Design Theory and Methodology, Salt Lake City, Utah, USA, September 28–October 2, 2004. doi: 10.1115/detc2004-57474.
- [11] Tang H.H., Lee Y.Y. and Gero J.S. (2010) Comparing collaborative co-located and distributed design processes in digital and traditional sketching environments: A protocol study using the function-behaviour-structure coding scheme, *Design Studies*, 32 (2011) pp. 1-29. doi: 10.1016/j.destud.2010.06.004.
- [12] Corremans Jan A.M., Vaes, K.R. and Coppieters W. Do better sketchers become better product designers? DS 92: Proceedings of the DESIGN 2018 15th International Design Conference, Dubrovnik, Croatia, 2411-2420. doi.10.21278/idc.2018.0113.
- [13] Kudrowitz B., Te P. and Wallace D. The influence of sketch quality on perception of product Idea creativity. *Artificial Intelligence for Engineering Design, Analysis and Manufacturing*, 2012, 26 (3) doi: 10.1017/s0890060412000145.
- [14] Hoftijzer J., Sypesteyn M., Nijhuis J. and De Reuver R. A typology of design sketches, defined by communication factors; the case study of the thule yepp nexxt child bike seat, DS 93: Proceedings of the 20th International Conference on Engineering and Product Design Education (E&PDE 2018), Dyson School of Engineering, Imperial College, London. 6th - 7th September 2018, 585-590.
- [15] Lengler R. and Eppler M.J. A Periodic Table of Visualization Methods, Available: http://www.visual-literacy.org/periodic\_table/periodic\_table.html# [Accessed on 05 11 2018].
- [16] Schenk P. *Developing a Taxonomy on Drawing for Design*. International Association of Societies of Design Research, held in Hong Kong Polytechnic University, 12 15 November 2007.
- [17] Pei E., Campbell R.I. and Evans M.A. A Taxonomic Classification of Visual Design Representations Used by Industrial Designers and Engineering Designers. *The Design Journal*, 2011, 14 (1): pp. 64-91.
- [18] Loughborough Design School; A Taxonomy of Design Representations to support communication and understanding during New Product development. Pdf Available: https://www.idsa.org/sites/default/files/IDSA%20iD%20Cards.pdf [Accessed on 20 09 2018].

- [19] Rodriguez L. and Peralta C. (2014). From Product to Service Design: A Thinking Paradigm Shift. FormAkademisk Research Journal of Design and Design Education, 7(3). https://doi.org/10.7577/formakademisk.801
- [20] Jones P. (2014), Design Research Methods for Systemic Design: Perspectives from Design Education and Practice, Proceedings of the 58th Meeting of ISSS, Washington DC, USA, July 2014.
- [21] Ryan A. (2014). A Framework for Systemic Design. FormAkademisk Research Journal of Design and Design Education, 7(4). https://doi.org/10.7577/formakademisk.787.
- [22] Buxton B. (2007), Sketching User Experiences: Getting the design Right, and the Right Design. Morgan Kaufman.
- [23] Sevaldson B. (2011). Gigamapping: Visualization for Complexity and Systems Thinking in Design. Helsinki: *Nordic Design Research Conference*. 30th May 2011 http://www.nordes.org/opj/index.php/n13/article/view/104.
- [24] Pauli G. (2010). *The Blue Economy, 10 Years, 100 Innovations, 100 Million Jobs*, Paradigm Publications, Toas, New Mexico.
- [25] Paepcke-Hjeltness V., Mani M and Cyamani A. (2017), Sketchnoting: A new approach to developing visual communication ability, improving critical thinking and creative confidence for engineering and design students, Conference Paper, *Conference: 2017 IEEE Frontiers in Education Conference (FIE)* doi: 10.1109/FIE.2017.8190659.

E&PDE2019/1111 11