**10<sup>TH</sup> INTERNATIONAL DESIGN STRUCTURE MATRIX CONFERENCE, DSM'08** 11 – 12 NOVEMBER 2008, STOCKHOLM, SWEDEN

# ADVANCED PROJECT MANAGEMENT FRAMEWORK FOR PRODUCT DEVELOPMENT

Katsufumi Araki

iTiD Consulting, Ltd.

Keywords: DSM, DMM, Sequencing, Schedule Simulation, Project Management

### **1** INTRODUCTION

It is common that product development projects encounter difficult situations such as schedule delay, budget overrun and no attainment of target specifications. The main cause should be inadequate consideration on project risks in the early stages of product development and project plans are likely to be only target information based on the top management demand. The ideal project planning for product development should be to identify the gap between the top management demand and reasonable prospects and to plan proactive countermeasures to solve this gap. The challenge to realize the ideal condition is how to obtain reasonable prospects in a practical way by analyzing coupled risks: one is product risks (difficulties to achieve product targets) and another is process risks (difficulties to overcome schedule and budget constraints).

To meet the challenge, this paper proposes an advanced product management framework, integrated product and process management framework, by utilizing DSM and DMM related analysis capabilities.

### **2** INTEGRATED PRODUCT AND PROCESS MANAGEMENT FRAMEWORK

To obtain reasonable prospects in a practical way and identify the gap between target and prospect information, we need to establish an integrated product and process model based on a work breakdown structure (WBS) and a product breakdown structure (PBS). Fig.1 shows an overview of the integrated product and process model.

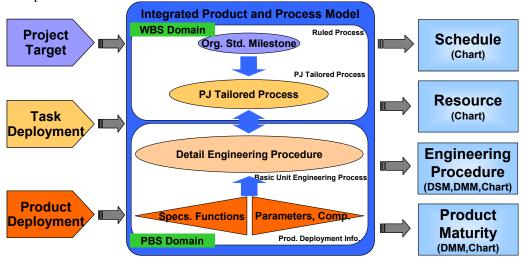


Fig. 1 Integrated Product and Process Model

The first step is user input acceptance. The model accepts basically three types of input. The first one is project target information for schedule, resources and product maturity at predefined organization standard milestones. The second one is task deployment information which is basically a project by project tailored work breakdown structure including duration and resource estimations for each task. The third one is product deployment information which is also a product by product tailored product breakdown structure including product risk assessment information for each requirement and design entity. The highest layer of the WBS contains link information to organization standard milestones. The lowest layer of the WBS contains link information to the product breakdown structure. Fig. 2 shows an example of user-defined task list with the link information to the PBS.

· L	• • =	Ind.	1.000	Topological Inc. of
Los Low of 12 Au		ritta loter Nacion Rela Nacion	ter.	в
<ol> <li>"Original" a "Jean"</li> </ol>		W 1	Tr. i	•
<ul> <li>Allowing to a second sec</li></ul>		an 4 gm	1	
<ul> <li>de la construire</li> </ul>		110.1.1.1.1	1	:
e is differing summation		N y Jog ter	1.1	
ele al bances colar		<ul> <li>Log-retailed</li> <li>Massionen</li> </ul>	Lan	
1. T Iwara Tara		Tel 16.2	Tr. i	•
in in all communication and a Configuration		10	r. i	
h Agenta I	a su d		20	
i esta bengin	De aj la		Kara a	
tern rekaren italitetuak birten	of the setup of		Look Z	
tern mélar er tunge forgende velk stor	475-379		berr	:
Confirment of Concentry	0.1008.2		Derr	
Type of the first office	ign / mar s		Type 1	•
Free of The Bar	1 AB 84.4		F	:
F.L. I Samatu	, dam was		F. 6 1	

Fig. 2 User-Defined Task List Example

Once user input is set, the next step is to complement what is already defined and generate the integrated product and process model.

Regarding the PBS domain, a PBS itself is modeled based on multiple engineers' inputs as combinations of design structure matrix (DSM [1]) for intra-domain dependencies and domain mapping matrix (DMM [2]) for inter-domain dependencies. Dependencies among requirements or among design entities are model as DSM. Inter-domain dependencies between product requirements and design entities are modeled as DMM. Meanwhile, task dependencies of detail engineering procedures are automatically generated based on the PBS information as DSM [4]

Regarding the WBS domain, organization standard milestones are predefined ruled processes and project targets are set based on top management inputs. Meanwhile, dependencies of project tailored process are automatically generated based on the WBS and PBS link information as DSM by inheriting dependencies from upper level (ruled processes) and lower level (detail engineering procedures). Fig. 3 shows an example of generated dependencies of project tailored processes.




Fig. 3 Generated Dependencies of Project Tailored Processes

Note that one of major advantages of this integrated modeling approach is that dependencies between tasks for project tailored processes and detail engineering procedures are automatically generated and maintained to reduce user input workload.

Once the integrated model is generated, it can be analyzed to obtain schedule and resource estimations [3], and it can be also analyzed to obtain optimized detail engineering procedures [4]. In addition, a product maturity score can be obtained based on each risk assessment result on the PBS.

### **3 PROJECT PLANNING USAGE**

### 3.1 Product Breakdown Structure Visualization

While the PBS information is kept as DSM and DMM format in the integrated model, a PBS tree view can be generated automatically for better understanding of a product structure and product risks. Fig. 4 shows an example of Product Breakdown Structure Visualization.

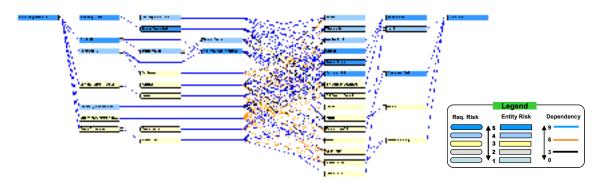


Fig. 4 Product Breakdown Structure Visualization Example

### 3.2 Schedule and Resource Estimation

Fig. 5 shows an example of schedule estimation as GanttChart showing the gap between target and analyzed prospect information. While the target information is simply shown as a blue bar based on user inputs, the analyzed prospect information is shown as a pink bar as the result of DSM sequencing and schedule simulation for project tailored processes.

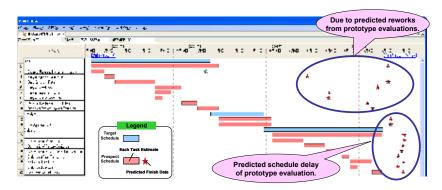


Fig. 5 Schedule Estimation Example

### 4 CONCLUSION AND FUTURE WORK

By utilizing this approach, we can obtain reasonable prospect information in a practical way and identify the gap between target and prospect information in the early development stage because it is easier for engineers to input product deployment information and a task list than to describe task dependencies as DSM.

We have just developed the beta version of commercial purpose software featuring this proposed management framework capability and plan to launch the commercial software next year. We will continue to increase cases and improve this capability based on clients' feedback.

### REFERENCES

- [1] Donald V. Steward Systems Analysis and Management ISBN 0-89433-106-X 1981.
- [2] Danilovic M., Browing T. A formal approach for Domain Mapping Matrices (DMM) to complement Design Structure Matrices (DSM). In The Sixth Design Structure Matrix (DSM) International Workshop, September 12th-14th, 2004, University of Cambridge.
- [3] Tyson R. Browning and Steven D. Eppinger, Modeling Impacts of Process Architecture on Cost and Schedule Risk in Product Development IEEE Transactions on Engineering Management, Vol. 49, No. 4, November 2002
- [4] Katsufumi Araki DMM Partitioning Analysis For Design Study Procedure Optimization. In the 9th international Design Structure Matrix (DSM) Conference, October 16th-18th, 2007, Munich, Germany.

Contact: Katsufumi Araki iTiD Consulting, Ltd. Research and Development Unit 2-17-1, Konan, Minato-ku, 108-0075, Tokyo, Japan Phone: +81-3-6713-5735 Fax: +81-3-6713-5899 e-mail: arakatsu@itid.co.jp



# **10TH INTERNATIONAL DSM CONFERENCE**

# **Advanced Project Management** Framework For Product Develoment

Katsufumi Araki

iTiD Consulting, Ltd. Japan



MANAGE COMPLEX SYSTEMS

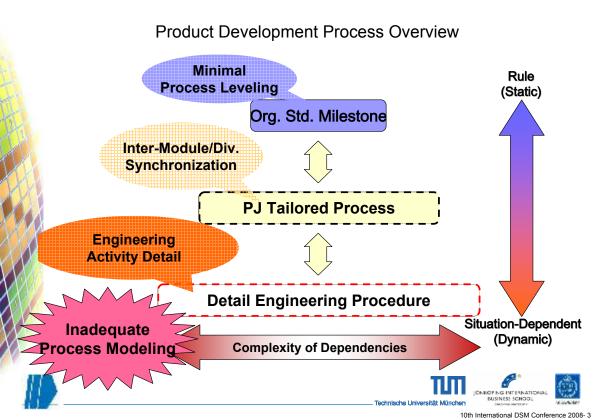
Index

- Motivation
- Integrated Product and Process Model
- Project Planning Usage
- Conclusion and Future work





rnational DSM Confe nce 2008 10th Inte



Tour International DSW Conference 2006-

MANAGE COMPLEX SYSTEMS

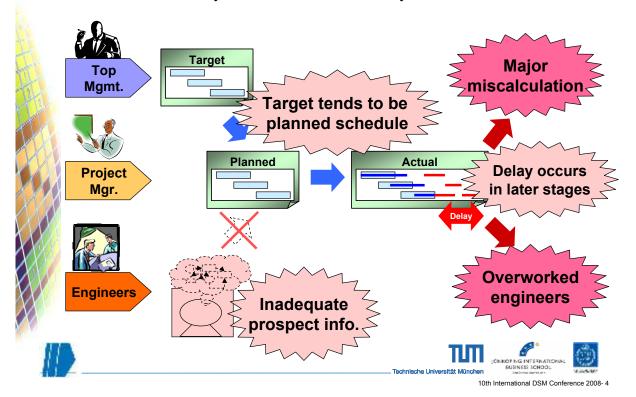
MANAGE COMPLEX SYSTEMS

OLLOW THE FLOW OF INFORMATION



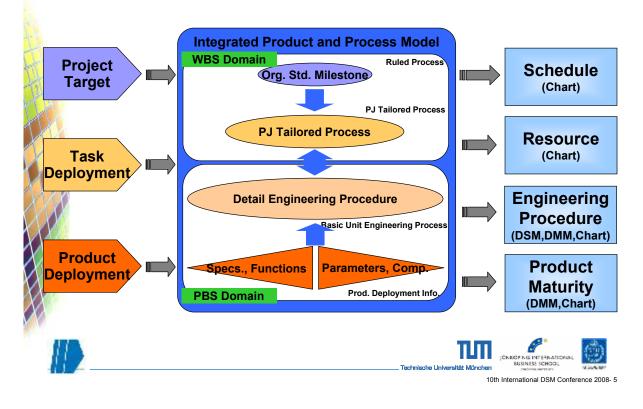
GE COMPLEX SYSTEMS

### Why does the schedule delay occur?





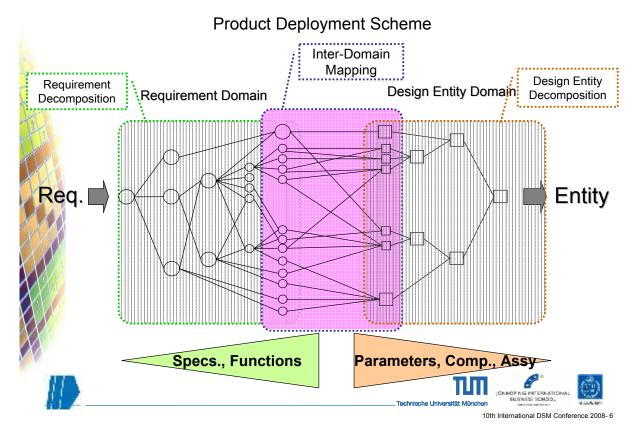
### Integrated Product and Process Model



#### FOLLOW THE FLOW OF INFORMATION!

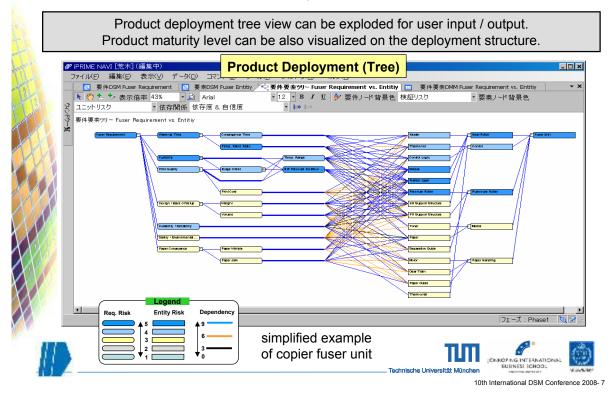


MANAGE COMPLEX SYSTEMS





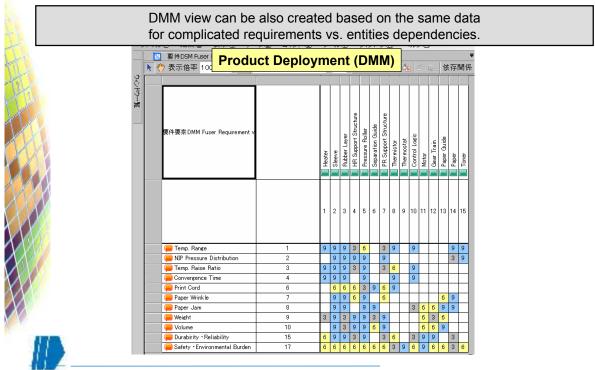
### Product Deployment (Tree View)



#### OLLOW THE FLOW OF INFORMATION

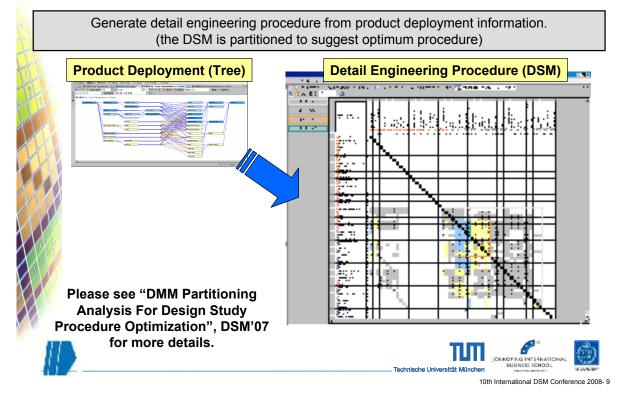
MANAGE COMPLEX SYSTEMS

### Product Deployment (DMM View)





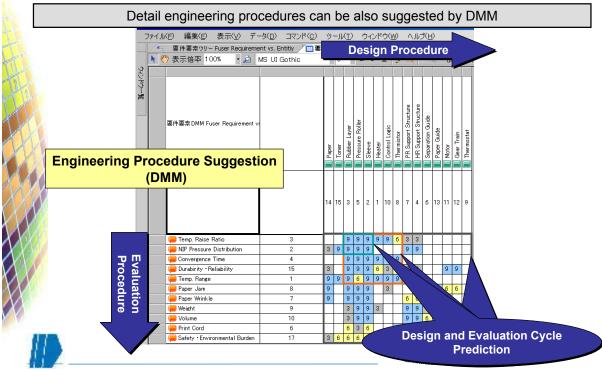
### **Detail Engineering Procedure Generation**



#### FOLLOW THE FLOW OF INFORMATI

MANAGE COMPLEX SYSTEMS

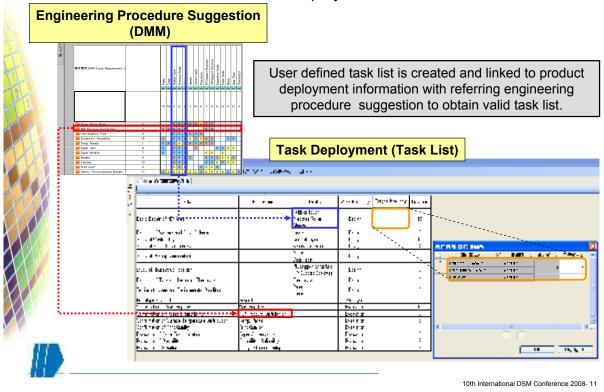
### **Engineering Procedure Suggestion**







Task Deployment

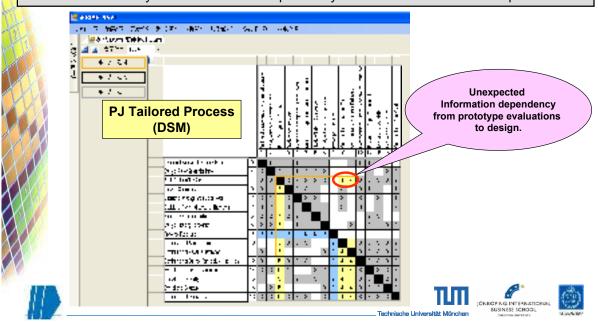


#### FOLLOW THE FLOW OF INFORMATION

#### MANAGE COMPLEX SYSTEMS

### PJ Tailored Process Generation

Task dependencies among PJ Tailored Process can be automatically generated by inheriting dependencies both from organization standard process and detail engineering procedure. User can identify which information dependency could be a bottleneck in the process.



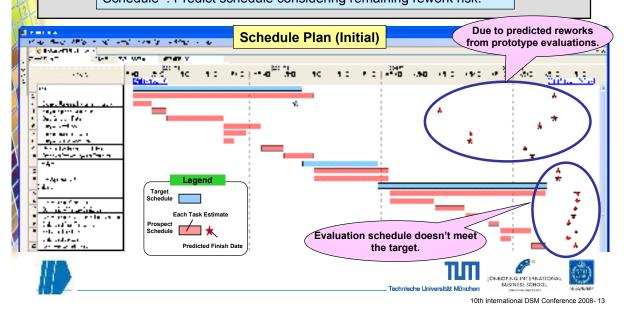


### Target vs. Prospect Schedule Visualization

#### Prospect schedule of PJ Tailored Process is obtained through below analysis.

Sequence : Re-sequence to reduce rework risk. Overlap : Optimum task overlap conditions considering dependencies.

Schedule : Predict schedule considering remaining rework risk.




#### FOLLOW THE FLOW OF INFORMAT

.....

#### MANAGE COMPLEX SYSTEMS

### Add Countermeasures into Task list

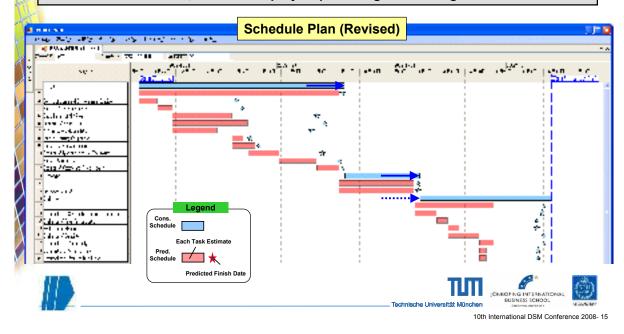


#### MANAGE COMPLEX SYSTEMS



### Schedule Agreement

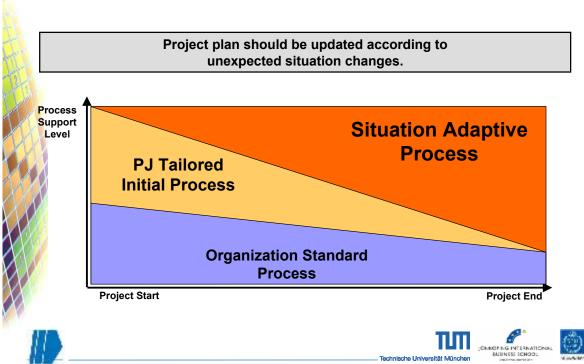
Total duration of prospect schedule meets the target while design and prototype schedule overrun the target, but it's acceptable. In this case, the revised project plan is agreed among the team.



DLLOW THE FLOW OF INFORMATION

MANAGE COMPLEX SYSTEMS

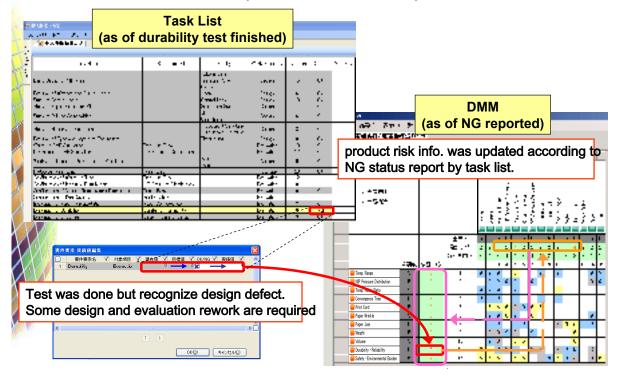
### Adaptive Schedule Planning







## **Unexpected Situation Example**



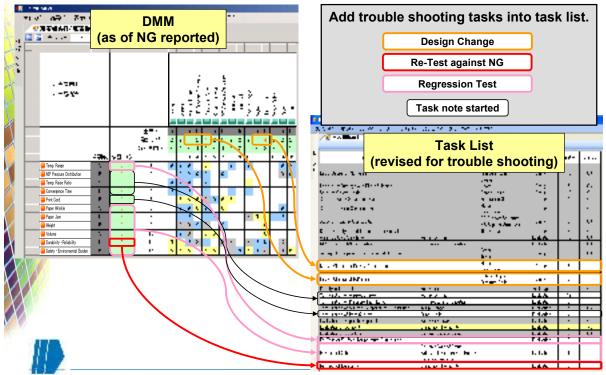
10th International DSM Conference 2008- 17

لودا

#### LLOW THE FLOW OF INFORMATION!

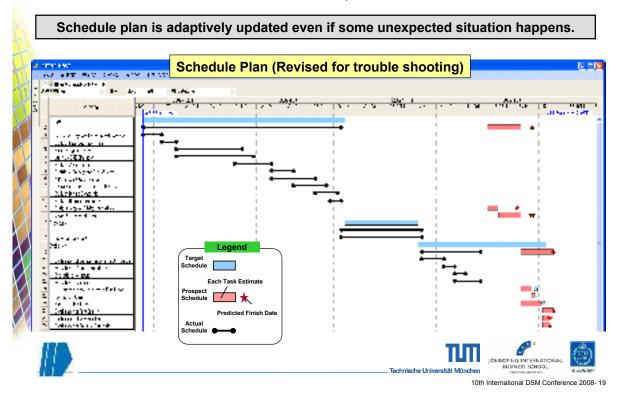
MANAGE COMPLEX SYSTEMS

### Trouble Shooting Planning





### Schedule Update



### MANAGE COMPLEX SYSTEMS

OLLOW THE FLOW OF INFORMATION



### Conclusion and Future Work

- The concept of the integrated product and process management framework have been valued by Japanese clients especially in automobile industries.
- The product deployment scheme and the detail engineering procedure suggestion algorithm have been well validated with lots of practical industrial cases, so we are about to release a new commercial software featuring these capabilities.
- Analysis algorithm for PJ tailored process generation have been developed and implemented into the software for in-house test version. We need some additional works to make it capable of meeting commercial use.

