10TH INTERNATIONAL DESIGN STRUCTURE MATRIX CONFERENCE, DSM'08

11 – 12 NOVEMBER 2008, STOCKHOLM, SWEDEN

UNITING SYSTEMS MODELING APPROACHES WITH DSMS

Frank Waldman and Neeraj Sangal

Lattix Inc.

Keywords: DSM, UML, SysML, Architecture, Validation

1 INTRODUCTION

The application of DSM in software development has been focused on visualization and analysis of code bases associated with complex software applications [1,2,3]. By extracting dependencies automatically from the code base of an application, it has been possible to quickly build an initial DSM based upon its code organization. The DSM is then transformed to reflect the intended architecture of the application, which can be accomplished through both manual manipulation of its hierarchy and the use of special partitioning algorithms.

We undertook a similar approach to apply DSMs to models that are often created prior to the actual implementation, or generated iteratively during implementation. The benefit of this approach is that it helps identify architectural problems at an early stage. Unexpectedly, it also provides a number of other even more significant benefits – the inter-relationship between various diagrams can now be seen in a single DSM; and the approach was easily extended to system models.

The de-facto standard for modeling software utilizes the Unified Modeling Language (UML). Associated with the UML standard is the XML Metadata Interchange (XMI) standard that is used to storing and exchanging UML models between various tools. Most UML tools support the export of model information into XMI. By creating a module that understands and is able to load in UML models that were exported to XMI, we were able to generate DSMs from these models. As a result, we were able to create DSMs that reflected the inter-relationships between various model diagrams.

Software is often just part of a large complex system which includes hardware, information, personnel, processes and facilities. In order to model these complex systems, architects have utilized a variety of systems modeling approaches. SysML is a recently standardized approach that is a derivative of UML which contains many of the same types of model diagrams. In this paper, we will show how those diagrams can represented in DSMs, which we believe is the first time that DSMs have been applied to UML and SysML models.

2 APPLYING DSM TO SYSTEMS MODELING

The OMG systems modeling language (OMG SysMLTM) is a general-purpose graphical modeling language for specifying, analyzing, designing, and verifying complex systems. In particular, the language provides graphical representations with a semantic foundation for modeling system requirements, behaviour, structure, and parametrics, which is used to integrate with other engineering analysis models. SysML represents a subset of UML 2 with extensions needed to satisfy the requirements of the UMLTM for Systems Engineering RFP.

SysML contains many different types of model diagrams, including use cases, sequence diagrams and package diagrams. In order to gain the full understanding of the overall model, it is necessary to visualize each diagram and combine the different perspectives. For example, in Figure 1 is a sample model provided by Telelogic for their Rhapsody System Designer tool. On the left is the entire model view, which includes sequence diagrams, use cases, and packages for each of the system parts, each of which contains object model diagrams, sequence diagrams, and use cases. It is very difficult to get the big picture view of the system model and understand how these diagrams interrelate.

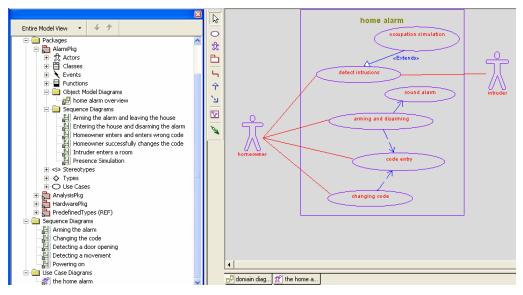


Figure 1. Example of a SysML model and a use case (Home Alarm)

Utilizing the XMI data interchange capability, it is possible to create a DSM model in which the various kinds of model elements of SysML are represented by elements in the DSM. In Figure 2, the DSM includes all of the various diagrams from the Home Alarm SysML model of Figure 1.

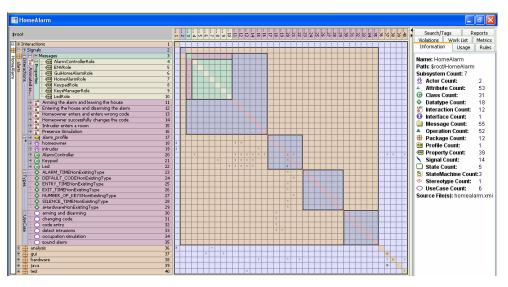


Figure 2. DSM of the Home Alarm SysML model

In this DSM, the static view of the system (such as package and class diagrams) and the behavioral views (such as state and interaction diagrams) have been combined together in order to understand the overall picture. Because these diagrams contain requirements, use case scenarios and design information, the DSM can now be used to unite these different perspectives into a single view so that the impact of change to a requirement can be more readily understood.

3 CASE STUDY

The first case of applying DSM to a SysML model was in a US Government initiative to develop a next generation satellite communications system (HBHT) as an open modular system to be shared by all military services and supplied by multiple vendors (plug and play). A Government Reference Architecture (GRA) is now under development with the participation of industry. Together they plan

to develop the GRA Functional Decomposition, validate the GRA through a prototype, and manage to that architecture and standard in development. Their goal is that full documentation shall be developed for all open hardware and software interfaces, sufficient to develop applications with minimum interface or interaction with the module developer.

The SysML model of the GRA has been created as result of the specification by the working groups. After exporting the model in XMI format, a DSM has been created which shows the layered view from the Systems of Systems Architecture and the interrelationships between the hardware and software modules. The DSM is being used by the government contractors and vendors to validate the model and resolve dependencies which violate the desired modularity. The dependency ruleset from the GRA model will then be used to validate each version of software as it is developed for the GRA prototype.

4 CONCLUSION

Through the use of XMI, it is now possible to easily construct a DSM that unites the various perspectives of UML and SysML systems modeling approaches into a scalable big picture view. During the earliest stages of design, it is possible to identify undesirable interdependencies and expose key design decisions for the entire team. Rules can be established in the DSM model for compliance to guide the system developers during development and testing for validation. Over time, the DSM will provide a blue print of the system architecture and how it evolves to meet changing needs.

REFERENCES

- [1] Waldman F and Jordan E. Using DSMs to Manage the Architecture of Software Systems. 6th International DSM Conference, Cambridge UK, September 2004.
- [2] Waldman F and Sangal N. Results of DSM Analysis of Industrial Software Systems. 7th International DSM Conference, Seattle, November 2005.
- [3] Waldman F and Sangal N. Applying DSM to Enterprise Architectures. 9th International DSM Conference, Munich Germany, October 2007.

Contact: Frank Waldman Lattix Inc. 8 Harper Circle Andover, MA 01810 USA Phone +1.978.474.5022 Fax +1.978.222.8468 frank.waldman@lattix.com http://www.lattix.com

10TH INTERNATIONAL DSM CONFERENCE

Uniting Systems Modeling Approaches with DSMs

Frank Waldman and Neeraj Sangal

Lattix Inc. USA



LLOW THE FLOW OF INFORMATION

MANAGE COMPLEX SYSTEMS

Index

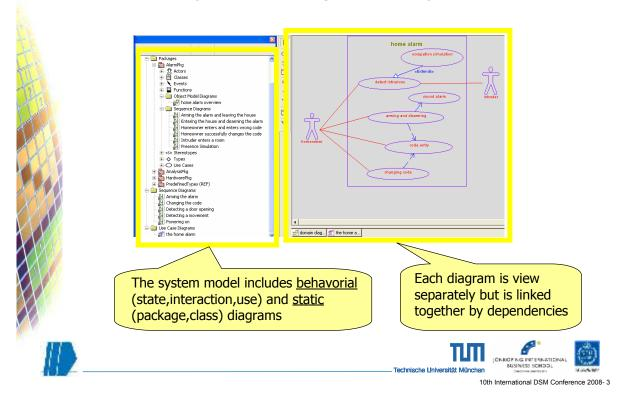
- Introduction
- · Systems Modeling with UML and SysML
- Applying DSM to Systems Modeling
- Case Study: SatCom Government Reference Architecture (GRA)
- Summary



10th International DSM Conference 2008- 2

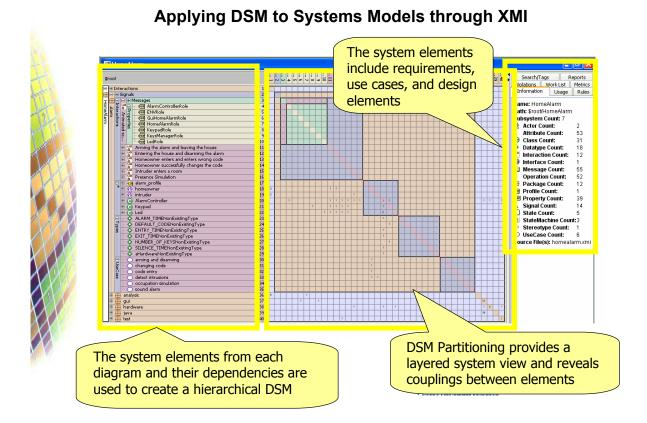
MANAGE COMPLEX SYSTEMS

Systems Modeling with UML/SysML



OLLOW THE FLOW OF INFORMATION

MANAGE COMPLEX SYSTEMS

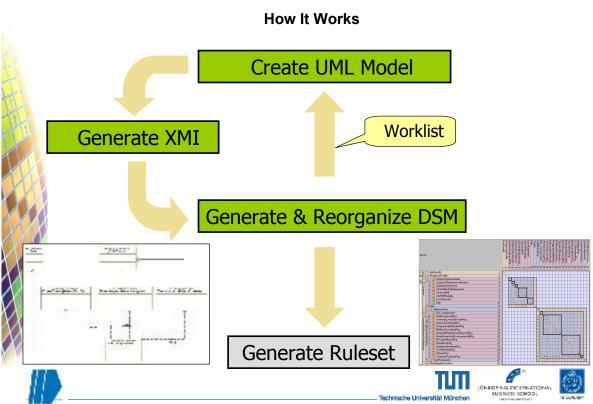


MANAGE COMPLEX SYSTEMS

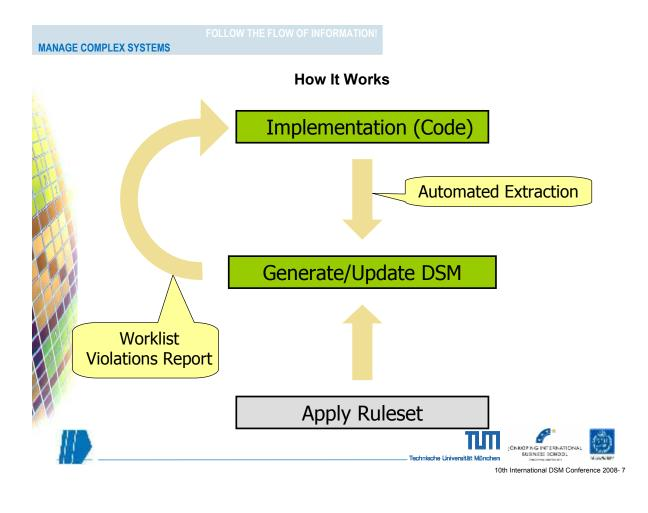
OLLOW THE FLOW OF INFORMATION

Nami - O'lliona Alarni Ma V 1 X 2 X 4 X 4 X 7 7 7 8 8 2 7 7 8 8 7 8 1 inter [Ark [<u>Arns] Seco</u>t_is] Seco. - WALL direct L 🔲 Kan Ver - 1 4 741.24 units the electronic lease have Ching an user from a provide Schert and the first start of the set of the . i 🖉 Alamatik Alexandrian. Glavnov 2 F-2 B se meens and de de 2.74 and states ĉ I Milliona de $\Rightarrow \omega$ - Frank This element is clearly a change propagator ----as it factors heavily in the Interactions and is used by the other modules SUSINESS Technische Universität Müncher 10th International DSM Conference 2008- 5

Impact of Change Across the Model



10th International DSM Conference 2008- 6



MANAGE COMPLEX SYSTEMS

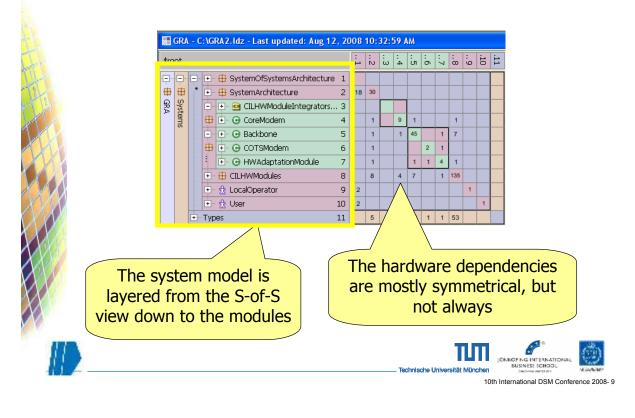
Case Study: SatCom GRA

- 1. US Government wants to develop the next generation satellite communications system (HBHT) as an open modular system to be shared by all services and supplied by multiple vendors (plug and play)
- 2. Develop a Government Reference Architecture (GRA) based on existing systems, engaging industry by:
 - **GRA** Functional Decomposition
 - validating the GRA through a prototype
 - managing to that architecture and standard in development
- "Full documentation shall be developed for all open hardware and 3. software interfaces, sufficient to develop applications with minimum interface or interaction with the module developer"



FOLLOW THE FLOW OF INFORMATION!

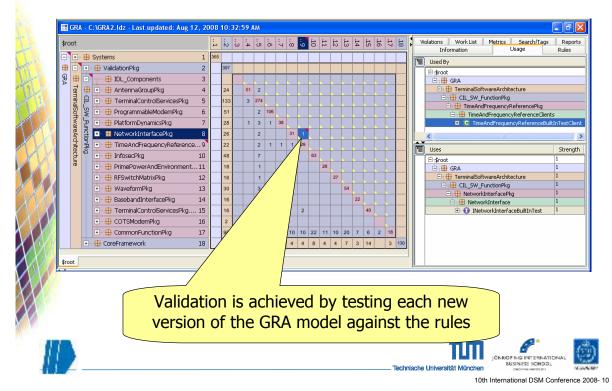
Case Study: SatCom GRA



FOLLOW THE FLOW OF INFORMATION

MANAGE COMPLEX SYSTEMS

Case Study: SatCom GRA



Summary

- 1. Through the use of XMI, it is now possible to easily construct a DSM that unites the various perspectives of UML and SysML systems modeling approaches into a scalable big picture view.
- 2. During the earliest stages of design, it is possible to identify undesirable interdependencies and expose key design decisions for the entire team.
- 3. The impact of change to a requirement can be more readily understood across all perspectives of the system model as well as implementations.
- 4. Rules can be established in the DSM model for compliance to guide the system developers during development and testing for validation.
- 5. Over time, the DSM will provide a blue print of the system architecture and how it evolves to meet changing needs.

